# CS 755 – System and Network Architectures and Implementation


Module 2 - Networks

Martin Karsten

mkarsten@uwaterloo.ca

#### **Notice**

Some slides and elements of slides are taken from third-party slide sets. In this module, parts are taken from the Kurose/Ross slide set. See detailed statement on next slide...



#### A note on the use of these ppt slides:

We're making these slides freely available to all (faculty, students, readers). They're in PowerPoint form so you can add, modify, and delete slides (including this one) and slide content to suit your needs. They obviously represent a *lot* of work on our part. In return for use, we only ask the following:

- ☐ If you use these slides (e.g., in a class) in substantially unaltered form, that you mention their source (after all, we'd like people to use our book!)
- ☐ If you post any slides in substantially unaltered form on a www site, that you note that they are adapted from (or perhaps identical to) our slides, and note our copyright of this material.

Thanks and enjoy! JFK/KWR

All material copyright 1996-2009 J.F Kurose and K.W. Ross, All Rights Reserved Computer Networking: A Top Down Approach 5<sup>th</sup> edition. Jim Kurose, Keith Ross Addison-Wesley, April 2009.

#### Overview

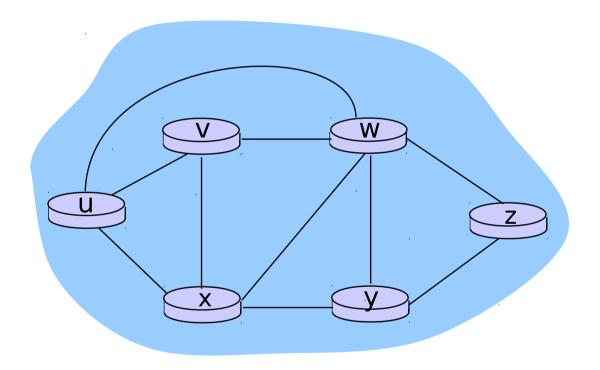
- graph abstraction
- routing and forwarding
- scalability: hierarchy and aggregation
- virtualization

#### Channels – Review

- multiple stations share channel
- assumption: every station can reach all others
  - not entirely true for radio channels...
- main concerns
  - transmission of meaningful units, error control
  - medium access control
- labelling? yes, for filtering (not reachability)
  - add sender/receiver labels to message
    - not strictly needed for point-to-point links

#### Network

consider network as partially connected graph



no direct reachibility between all pairs of nodes

### Node Labelling

- assign global label to each node address
- compare with postal address
  - hierarchical
    - uniqueness
  - location-dependent
    - implicitly hierarchical

 network address – may or may not be hierarchical or location-dependent

### Interface Labelling

- assign label to each interface at each node
  - global vs. local ('eth0')
- with node labelling
  - need/want at least neighbour-to-interface mapping
  - e.g. at Node U (#Slide 6)

V -> eth0

W -> eth1

X -> eth2

### Terminology

- communication session
  - unicast (1-to-1) in focus here
  - multicast (1-to-many)
  - broadcast (1-to-all) what does 'all' mean? (scope)
- end system: *host* 
  - sender or source
  - receiver or destination

### Terminology (cont'd)

- intermediate system: router
  - vs. hub vs. switch details later
- routing
  - dissemination of topology information
  - path computation
- forwarding
  - path selection
  - move messages from input link to output link

#### Return Path Announcement

- assume forward path exists and is used
- assume symmetric return path
- record return path
  - in message
  - in routers (vs. switch)

assume previously shown graph (#Slide 6)

### Source Routing

- message from U to Z travels via
  - U/eth2 -> X/eth0
  - X/eth3 -> W/eth0
  - W/eth1-> Z/eth1
- record eth0, eth0, eth1 -> can reverse and use!

### Source Routing (alt version)

- assume globally unique names
- message from U to Z travels via X and W
  - record path in message: U, X, W, Z
  - reverse path at receiver: Z, W, X, U
- use reverse path to reach U from Z
- use local neighbour table to find interface

### Self Learning

- message from U to Z travels via X and W
- assume neighbour table, then
  - record at W: U -> X
  - record at Z: U -> W
- can send message to Z 'directly'
  - without including path
  - at each router: look up table entries

### Bootstrapping

first message announces reachability

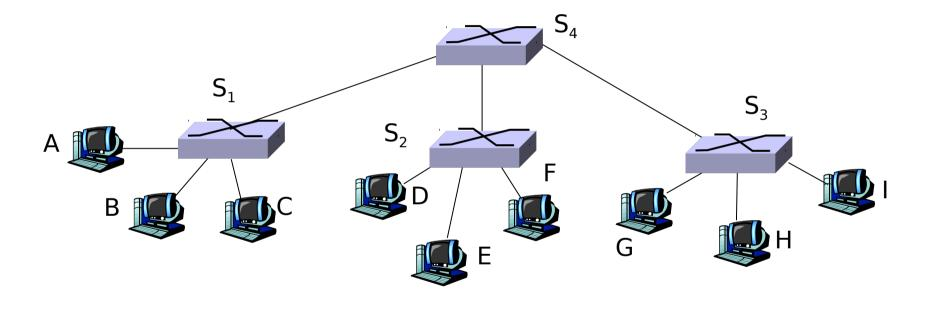
- transmission of first message?
  - broadcast e.g., Ethernet switching
  - unicast using some other method

#### Switched Ethernet

- globally unique MAC addresses
  - admin hierarchy through IEEE
- switch records information from arriving frame
  - store source address -> interface in switch table
- switch looks up destination address
  - found -> forward via interface
  - not found -> broadcast to all interfaces

### Ethernet – Hierarchical Topology

works just fine



- self-learning algorithm adapts automatically
- but: broadcast overhead?

### Ethernet – History

- initial version: bus/cable
  - signal transmission limitations
  - cabling structure? cable break?
- next version: star topology
  - repeater extend signal reach
  - hub (multiple interfaces) permit structured cabling
- current version: switched
  - reduce broadcast effects / isolate collision domains
  - intelligence: self-learning & buffering

### Virtual Circuit

- similar to self-learning: return path announcement
- use local labels, instead of addresses (#Slide 6)
  - at U: store a -> application, announce U/a
  - at X: store b -> U/a, announce X/b
  - at W: store c -> X/b, announce W/c
  - at Z: return label is W/c
- need neighbour tables (or use interface labels)
  - forwarding: replace label and forward message

### Virtual Circuit

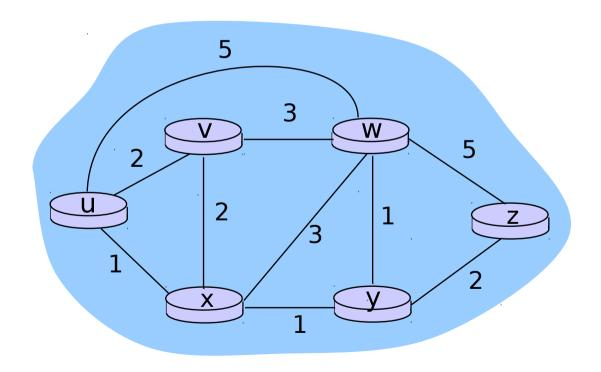
- rationale
  - can set up circuit per session (management)
  - number of sessions << number of end systems</li>
  - use (and reuse) limited range of local labels
  - => compact table, fast lookup
    - array vs. tree
- but: circuit management overhead
- home exercise verify: NAT uses VC principles

### Routing

- asynchronous topology discovery
  - decoupled from message transfer
- goals
  - discover available paths and characteristics
  - choose between paths
    - lowest cost, best service
    - get rid of packet asap
    - do not send via provider X
    - but also: maintain system consistency and stability

### Graph with Link Costs

- cost: money, delay, load, etc.
- algorithms: cost must be positive and additive



### Dijkstra's Algorithm

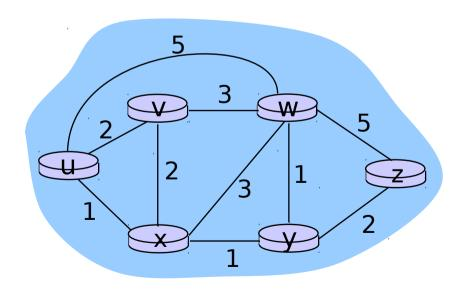
- global information: cost of all links in network
- Notation (at one node)
  - c(x,y): link cost from node x to y
  - D(v): current of cost of path to v
  - p(v): last predecessor on path to v
  - N': set of nodes whose least cost path is known
- iterative algorithm: after k iterations, algorithm has computed k least-cost paths to k nearest destinations

### Dijkstra's Algorithm

```
1 Initialization:
  N' = \{u\}
  for all nodes v
    if v adjacent to u
5
       then D(v) = c(u,v)
     else D(v) = \infty
   Loop
    find w not in N' such that D(w) is a minimum
    add w to N'
10
     update D(v) for all v adjacent to w and not in N':
       D(v) = \min(D(v), D(w) + c(w,v))
11
12
   /* new cost to v is either old cost to v or known
13
     shortest path cost to w plus cost from w to v */
14 until all nodes in N'
```

### Dijkstra's Algorithm – Example

Step	N'	D(v),p(v)	D(w),p(w)	D(x),p(x)	D(y),p(y)	D(z),p(z)
0	u	2,u	5,u	1,u	$\infty$	$\infty$
1	ux	<b>4</b> 2,u	4,x		2,x	$\infty$
2	uxy	<b>→</b> 2,U	3,y			4,y
3	uxyv	4	3,y			4,y
4	uxyvw	4				4,y
5	uxvvwz	<b>4</b>				

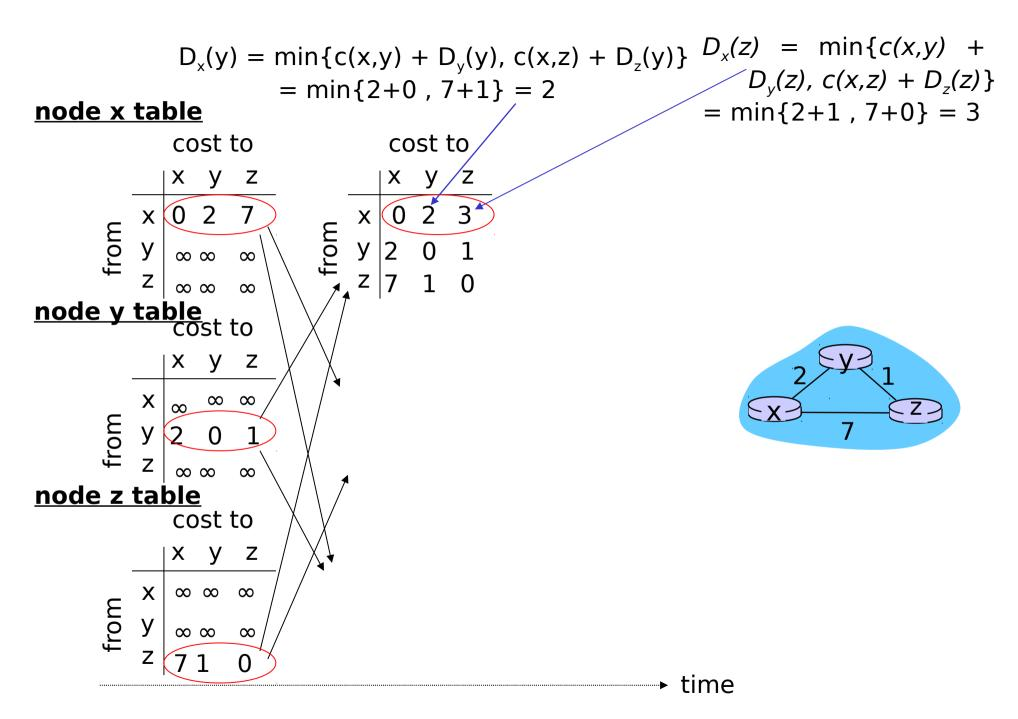


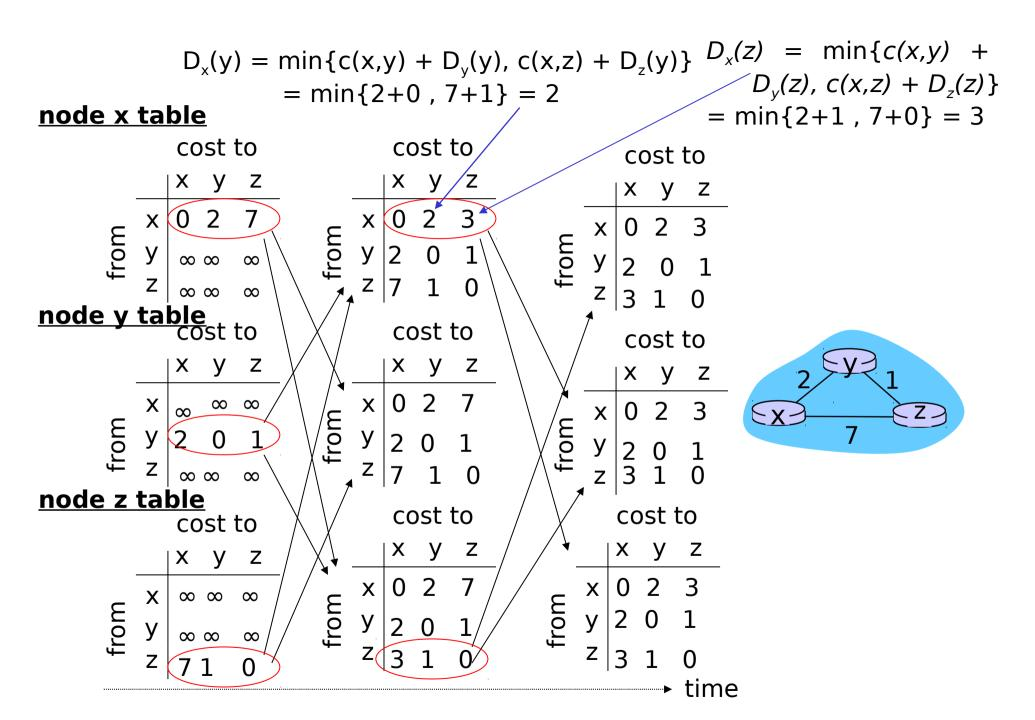
### Link State Routing

- routing protocols, e.g., OSPF
- establish scope, then disseminate link information "globally"
- update periodically and when link changes
- run Dijkstra's algorithm at each router
  - convergence phase during updates
- O(n²) runtime, broadcast updates, scalability?

### Distance Vector Algorithm

- local information:
  - cost of links to all neighbours
  - neighbours' current costs to all known destinations
- Notation
  - c(x,y): link cost from node x to y
  - d(x,y): cost of known least-cost path from x to y
- Then:  $d(x,y) = \min_{v} \{ c(x,v) + d(v,y) \}$ 
  - repeated iterative application converges to leastcost of paths and known next hop (Bellman-Ford)



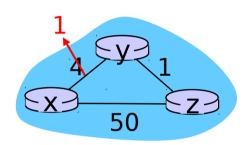


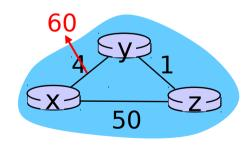
### Distance Vector – Challenges

- link cost changes
  - node detects local change
  - updates local table
  - if necessary, send updates
- "good news travels fast"









### Distance Vector – Options

- convergence time during updates might be long
  - transient routing loops are problematic
- approaches
  - poisoned reverse: don't send route to next hop
    - only avoids small 3-hop loops
  - path vector: keep and transmit full path
    - avoids loops, but overhead and transparency?
  - synchronous updates -> see literature

### Distance Vector Routing

- routing protocols, e.g., RIP, BGP
- disseminate local routing table to neighbours
- update periodically and when table changes
- update local table at each router
  - convergence phase during updates
- O(n) runtime, local updates
- potentially slow convergence, transient loops

### Characteristics for Comparison

- message overhead
  - message number vs. transmission scope
- computational overhead
  - vs. frequency of updates
- robustness
  - impact of failures
- policy support
  - transparency might be a good or a bad thing

### Other Aspects

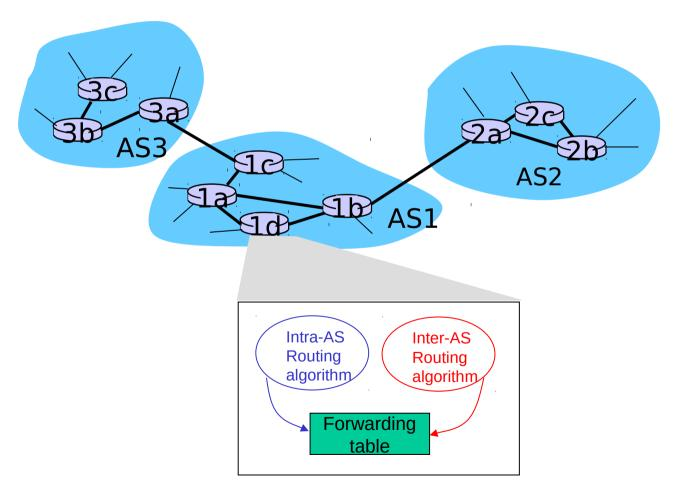
- adjust routing dynamically to load changes?
  - might be unstable
- policy routing, BGP local preference
  - might result in inconsistent routing
- route information called advertisement
  - advertise reachability via gateway
  - somewhat similar to return path announcement

### Scalability

- destination-based routing and forwarding vs. billions of nodes?
  - => hierarchical addressing and routing
    - administrative autonomy for networks
    - business relationships between networks
- Internet = network of networks
- terminology: autonomous system (AS)
  - network administrative unit

## Hierarchical Routing

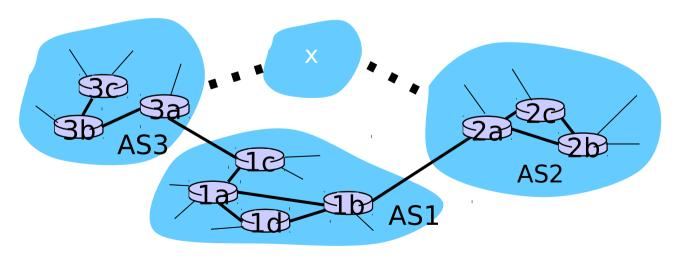
interconnected ASes



CS 755 - Fall 2014

### Hierarchical Routing

- suppose X reachable from AS1 via AS2 or AS3
- configure forwarding table in router 1d
  - inter-domain routing
  - local (cost between routers) vs. global (cost between AS)es concerns?

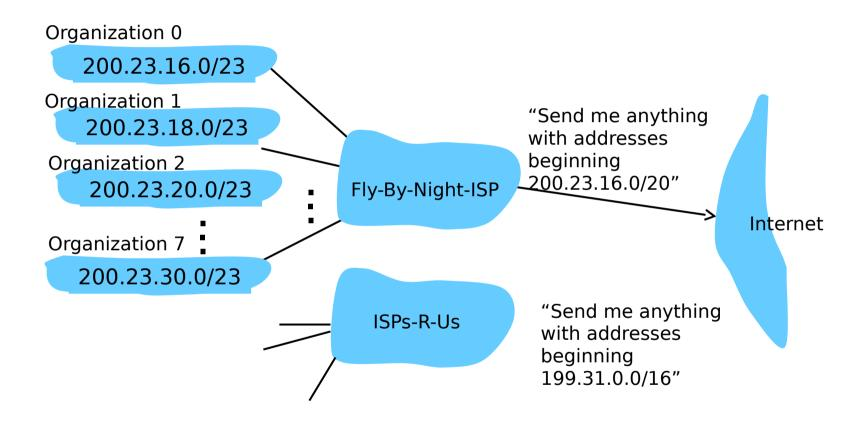


### Hierarchical Addressing

- assign contiguous addresses to subnets
  - identified by address prefix
- portion of provider's address space
- provider advertises aggregated prefix

ISP's block	11001000	00010111	<u>0001</u> 0000	00000000	200.23.16.0/20
Organization 0 Organization 1 Organization 2	11001000	00010111	<u>0001001</u> 0	00000000 00000000 00000000	200.23.16.0/23 200.23.18.0/23 200.23.20.0/23
 Organization 7	11001000	 00010111	<u>0001111</u> 0	00000000	200.23.30.0/23

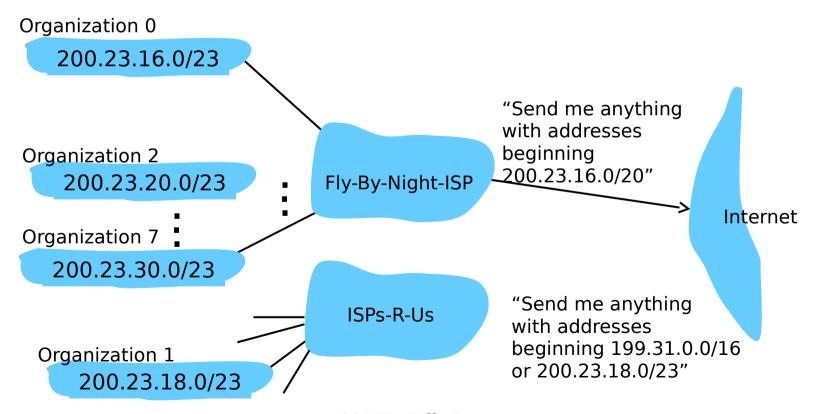
### Hierarchical Addressing



fundamentally: tree vs. graph

### Hierarchical Addressing

- deaggregation when network moves
- also: multi-homing



CS 755 - Fall 2014

# Location and Addressing

- location-independent MAC addresses
  - hard-coded in firmware, globally unique
  - Ethernet self-learning algorithm: plug-and-play
  - scaling limitations
- topological IP addresses
  - configured, must be globally unique for responders
    - otherwise NAT is an option
  - scalable, but: network is more densely connected
  - use graph features (redundancy) -> deaggregation

# Initiator vs. Responder

- who needs globally routable address?
  - initiator: party to initiate conversation
  - responder: party that accepts conversations
- only responders need globally routable address
  - e.g., initiators work well begin NAT
  - service directory (e.g. VoIP)
     => maintain initiator role for responder functionality
  - service directory itself is responder
- is your laptop a responder?

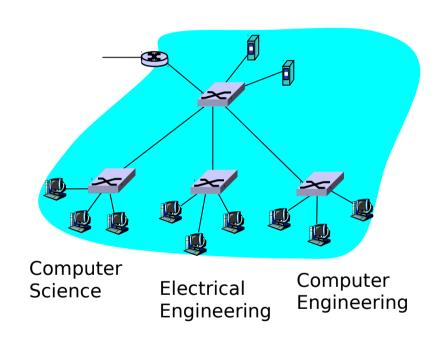
#### Other Protocols

- Address Resolution Protocol (ARP)
  - request MAC address using broadcast
  - "who knows 10.2.57.10?" -> that node responds
  - broadcast overlaps nicely with Eth self-learning
- Dynamic Host Configuration Protocol (DHCP)
  - server manages pool of IP addresses
  - station asks for IP address during bootstrap
  - MAC broadcast request -> server responds
  - broadcast response -> coordinate multiple servers

#### Virtualization

- build virtual network graphs on top of networks
- use encapsulation and layering
- examples
  - IP over Ethernet
  - Virtual LANs
  - IP over IP
  - etc...

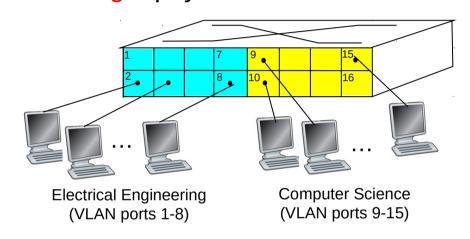
# Virtual LAN (VLAN)

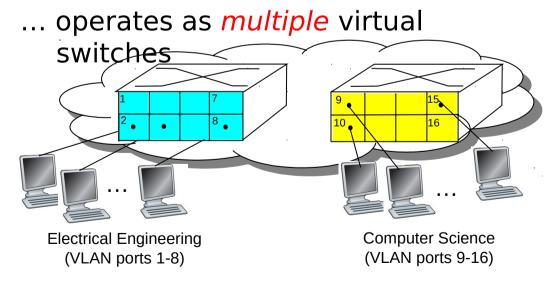


- what if CS user moves office to EE floor?
- single broadcast domain (ARP, DHCP)
  - security/privacy?
- switches not well utilized

#### **VLAN**

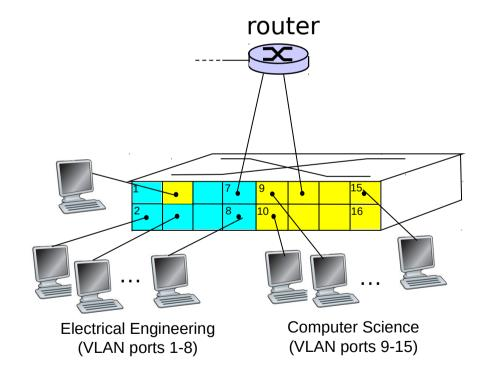
 switch can be configured to define multiple <u>virtual</u> LANs over single physical infrastructure Port-based VLAN: switch ports grouped (by switch management software) so that *single* physical switch .....



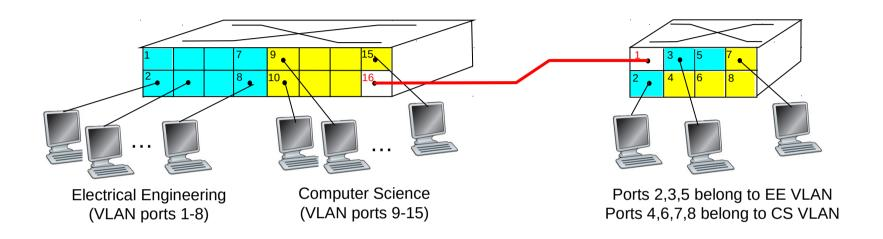


#### Port-based VLAN

- traffic isolation: broadcast restricted to VLAN
- membership: based on port or MAC address
- forwarding between VLANs: routing



### Multi-Switch VLAN



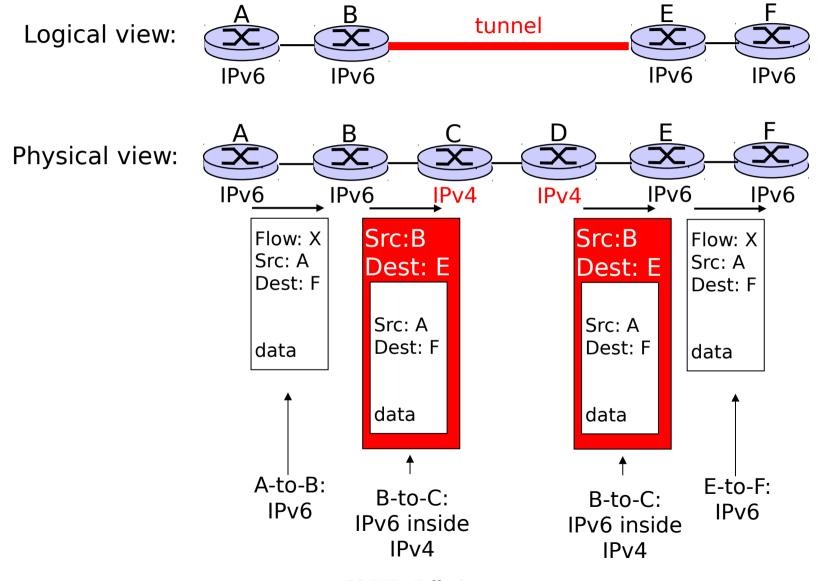
- trunk port: connect switches
- frames forwarded between switches must carry
   VLAN identifies -> extended protocol format
- IEEE 802.1q defines extra header fields

#### IP over IP

- example: IPV6 over IPv4
- take arbitrary subset of connected IPv4 nodes
- add IPv6 capability to those nodes
- treat IPv4 as virtual links between IPv6 nodes
  - => virtual network

IP was designed to form overlay network

### **IP Tunneling**



CS 755 - Fall 2014