Project Management Tools for Scheduling

By

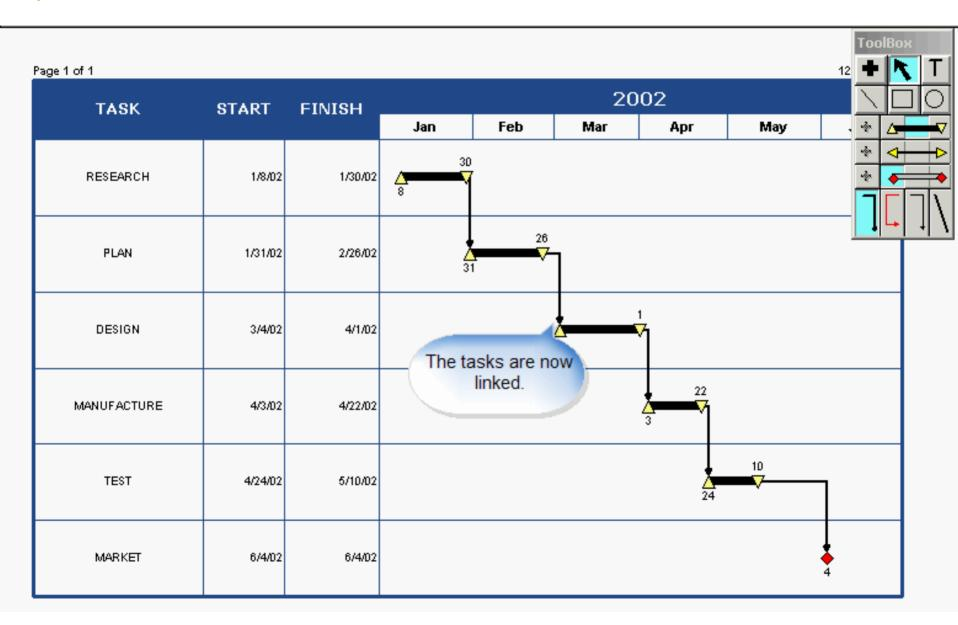
Yasser Ebrahim

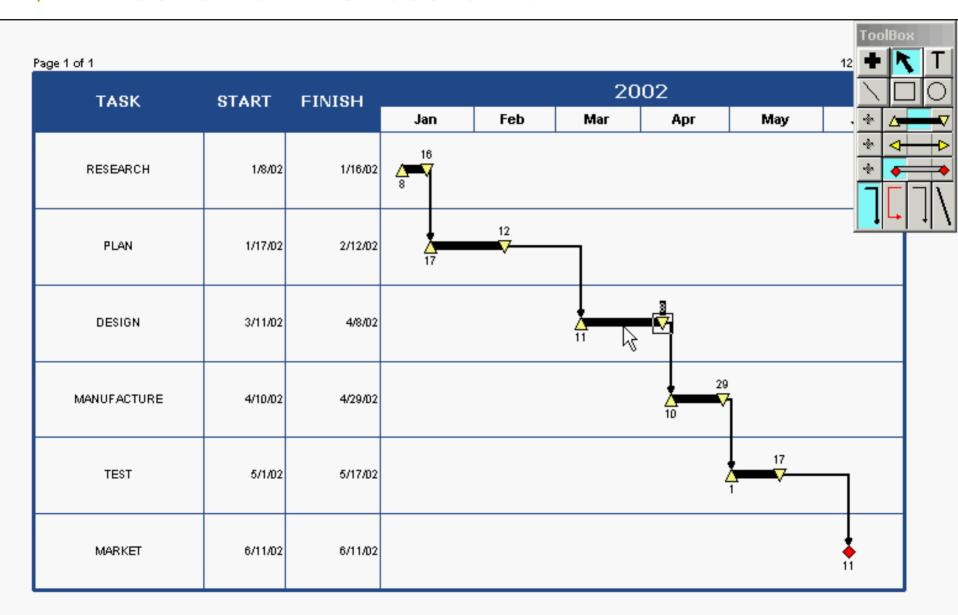
Introduction

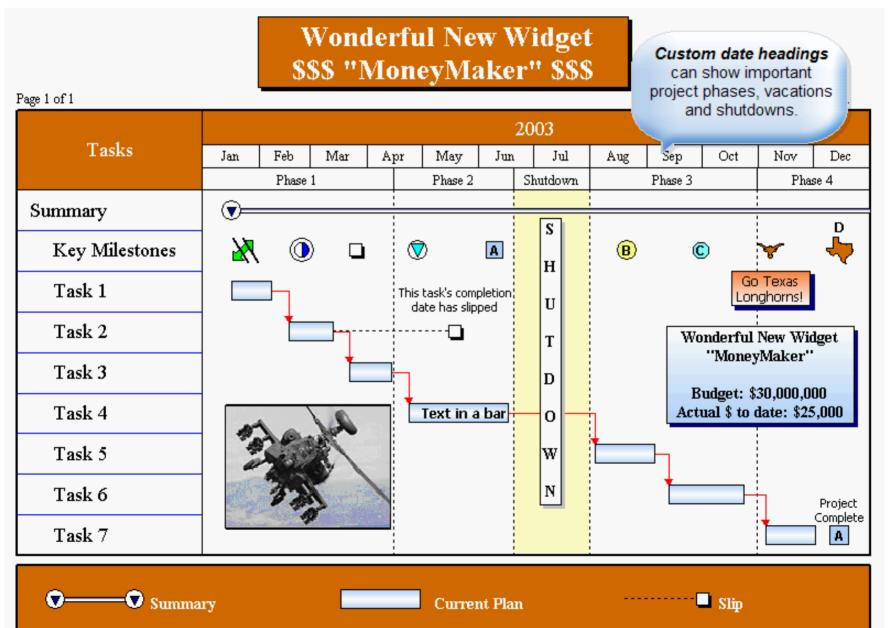
- Will present two scheduling tools
- Tools represent two extremes (kind of!)
 - Scope
 - Interface
 - Versatility
 - Scalability

- General-purpose scheduling tool
- Doesn't suggest any particular tasks
- Stand alone (not Web- or Excel-based)
- Uses Gantt charts
- Pays special attention to how things look
 - Variety of color schemes
 - Variety of ways to place text and numbers
 - Variety of colors and shapes of bars
- You can download a fully functional trial copy

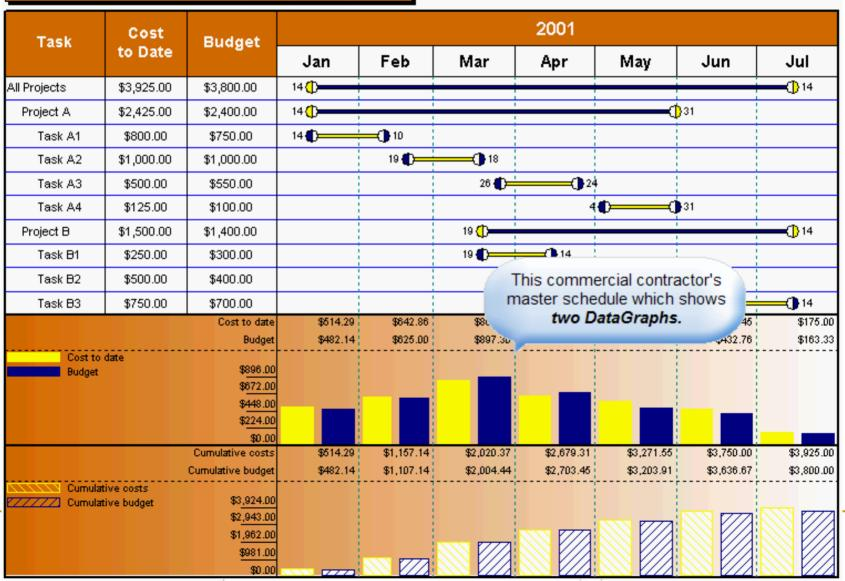
Page 1 of 1								12	FoolBo ♣ ►	x T
TASK	START	FINISH	2002							
			Jan	Feb	Mar	Арг	May			-
RESEARCH	1/8/02	1/30/02	30 8	,					♦♦♦<!--</td--><td></td>	
PLAN	1/31/02	2/26/02	<u>√</u>	26 V					J L+	↓ '
DESIGN	3/4/02	4/1/02			4	1				
MANUFACTURE	4/3/02	4/22/02				22 ▼				
TEST	4/24/02	5/10/02				<u>A</u> 24	10			
MARKET	6/4/02	6/4/02						♦ 4		

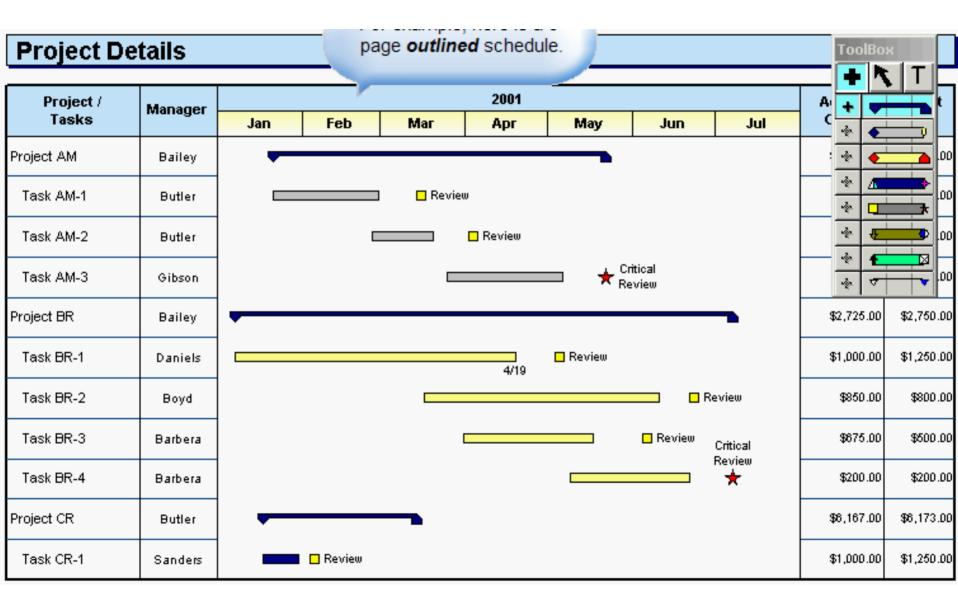


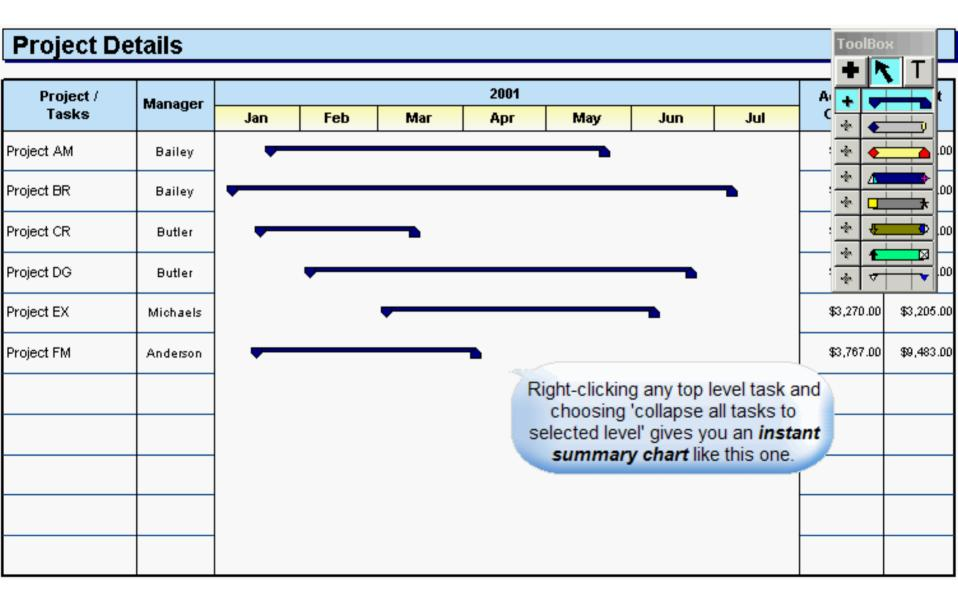


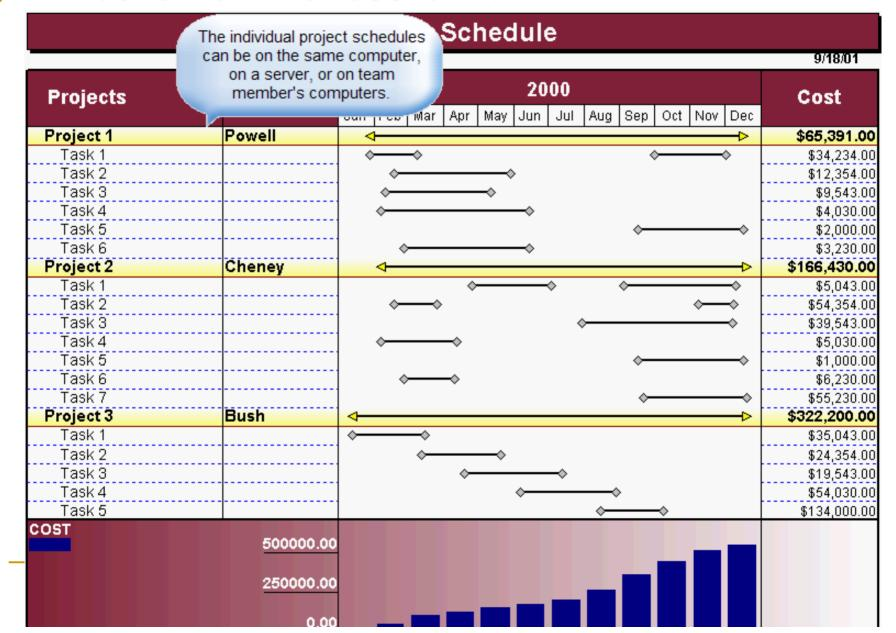


Construction Company Projects







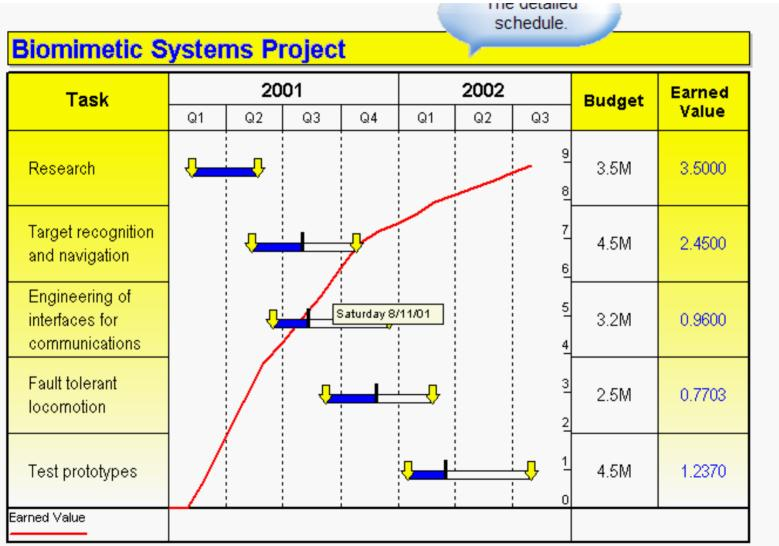


Condo Project

PHASE	2001	2002	% WORK	% OF \$	PERFORMAN <i>C</i> E	
	A slal.la	F M	REMAINING	REMAINING	INDICATOR	
Gas Hookup	This schedule le contractor see the seach of all project	status of	<u></u> 22%	① 44%	•	
Cabinets Plus	with a quick gla		() 33%	<u> </u>	•	
Hardwood Floors			44%) 55%	•	
Inserts			() 33%	① 44%	•	
Sprinkler System			() 33%	() 33%	0	
Electrical			44%	99%	•	
Plumbing			() 33%	& 88%	•	
Stainless Steel Hood			() 33%	() 33%	0	
Mirrors + Doors]	() 33%	() 33%	0	
Garage doors			44%	<u> </u>	•	

Budget Juggling

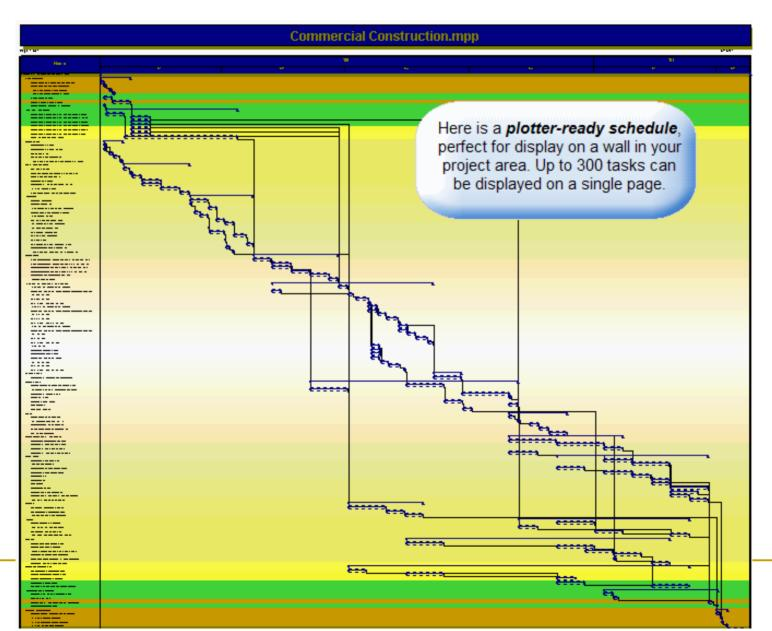
Tasks	2001 2002						
Tuono	December	January	February	March	April	Costs	
Logo	\$4,000.00					\$4,000.00	
Product Packaging	\$2,000.0	0.000,000 🔾	0			\$5,000.00	
Brochure			_ \$3,000.00			\$3,000.00	
Promo CD	\$5,000	.00				\$5,000.00	
User Manual				_ \$3,400.00		\$3,400.00	
Press Release Template		\$1,000.00				\$1,000.00	
Press Activities		\$3,000.00	00.000,83	ı	\$3,000.00	\$9,000.00	
Press Tour	\$3,000.00	\$3,000	0.00 🔾 \$3,000.00	\$3,000.0	00	\$12,000.00	
Government		0 \$5,000.00				\$5,000.00	
Web Site		\$5,50		are shown on	_	\$8,740.00	
Case Studies	\$3,424.00	○ \$€		aGraph.	\$3,214.00	\$13,593.00	
Costs \$24,000.00							
\$12,000.00							
\$0.00							





What is Earned Value?

- Earned Value is an objective measurement of how much work has been accomplished on a project.
- Earned Value, Performance Measurement, Management by Objectives, and Cost Schedule Control Systems are synonymous terms
- Earned Value compared with planned value provides a work accomplished against plan



Project Status Report

3/18/02

			2002								3/10/02	
Task	Con	% nplete	Jan	Jan Feb M		lar Apr		Hours	Cost/ Hour	Cost	Budget	Variance
Project Totals	0	90%	-	•	•	©-I		1189	\$530.00	\$86,490.00	\$83,600.00	•
Research	0	100%	-	-				Here's	a contrac	-0.00 tor's	\$17,000.00	•
Team 1	0	100%	<u></u>					present	ation sche	edule. J.00	\$5,000.00	0
Team 2	0	100%						150	\$75.00	\$11,250.00	\$12,000.00	•
Development 1	0	100%	L =	1				200	\$78.00	\$15,600.00	\$15,600.00	0
Development 2	(4)	82%						300	\$52.00	\$15,600.00	\$16,000.00	•
Manufacturing	a	70%	Ļ					324	\$85.00	\$27,540.00	\$20,000.00	•
Testing	0	100%		L- 4-4	T*	**]	115	\$100.00	\$11,500.00	\$10,000.00	•
Delivery	0	0%			L,	<	\rightarrow	0	\$90.00	\$0.00	\$5,000.00	•

Plan and Control Master

- Software development project management tool
- Excel based
- Uses question and answer to collect information (e.g. in project initiation)
- Collects information about pre-defined items. For example:
 - Project justification
 - Project tasks
 - Cost items
- Can download a read-only version.

Where can you find these two tools?

Milestones Professional:

http://www.kidasa.com/

Plan and Control Master:

http://www.itbusinesstools.com/

Wondering how you should rate this presentation?

■ 100% seems like a nice number ©