Time course of socio-cognitive processes using ERPs: an introduction

**Roxane J. Itier** 

CS 886 – guest lecture November 12, 2024



# Importance of the face for non-verbal communication and social interactions



### Faces: a window to others' minds







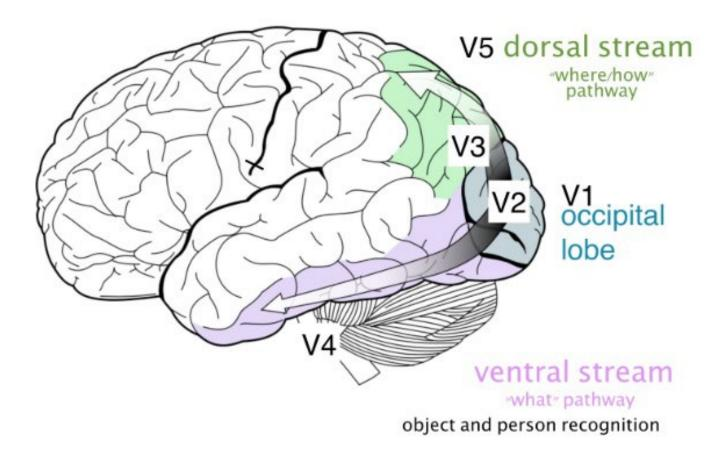




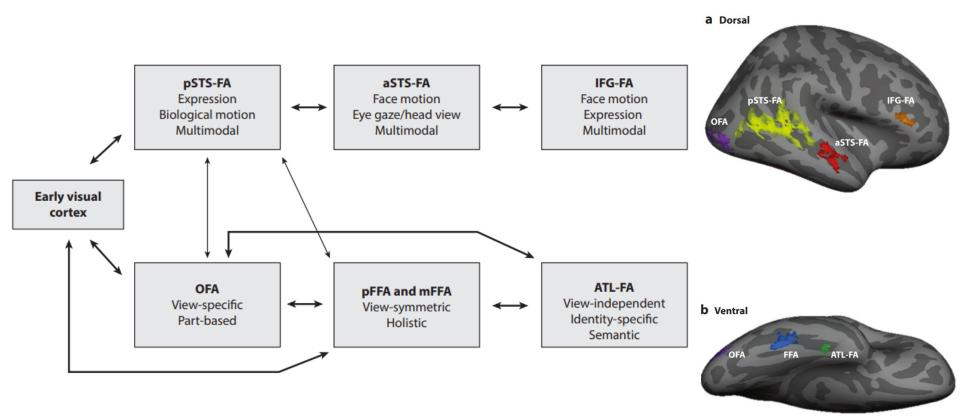
attractiveness gender age trust Emotions



# **Reminder: 2 visual processing pathways**



# **Face processing model - imaging literature**

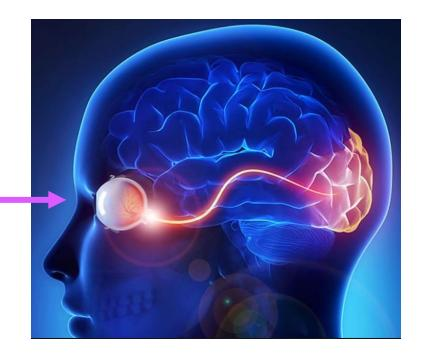


Duchaine & Yovel, 2015

## **Brain processes are extremely fast**









Identity, gender, basic emotion discrimination tasks – RT < 500ms

# **Measures of processing time**

\***Reaction times** – end result of discrimination process

\*Saccade latencies – only in specific paradigms

\*Electroencephalography (EEG)- non-invasive measure of underlying neuronal activity

- Continuous measure from stimulus to response
- **ERP** components physiological markers for specific cognitive processes

#### The ERP/MEEG techniques in research

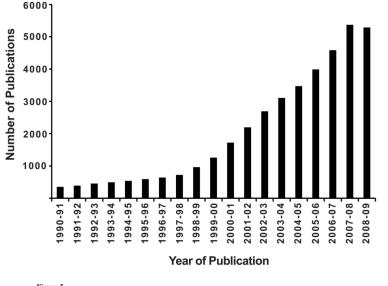
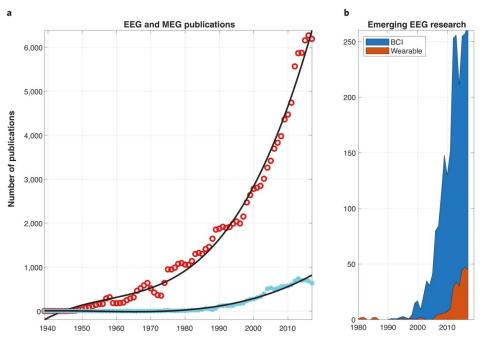


Figure 5.

Number of event-related potential papers by year of publication. Data derived from PsychInfo searches for the terms event-related potential, ERP, or evoked potential in any search field.

Woodman, 2010



Pernet et al., 2020

# **Electroencephalography - EEG**



• EEG data reflects changes in scalprecorded electrical activity over time

#### Electrodes

	~~~~~~~~~~~~~~~~~~~~~~~~~~~~~~~~~~~~~~
	๛๛๛๛๛๛๛๛๛๛๛๛๛๛๛๛๛๛๛๛๛๛๛๛๛๛๛๛๛๛๛๛๛๛๛๛๛๛๛
12. Fonty manute	
F4-C4	
Cl - Planner	
P4 - 02-low/l-matrix-s-a-a-a-a-a-a-a-a-a-a-a-a-a-a-a-a-a-a-	en and a second and a second and a second and a second s
Fal-FTW Aym Man Man	an personal provide and the second water and the second and the second second and the second s
A. Britismum	_www.www.www.www.www.www.www.www.www.ww
D-Barrow water of the state of	and the second of the second
15 - 01	๛๛๛๛๛๛๛๛๛๛๛๛๛๛๛๛๛๛๛๛๛๛๛๛๛๛๛๛๛๛๛๛๛๛๛๛๛
F12-FBAAMA MANA	
18. The way of the second s	more and the state of the state
14 - Thomas - wanter Manager	mining and a start and a start a start and a start a start and a start a start a start a start a start a start a
15-02-1-10/1	
Fz. Czen Manuman	
C3-Sol marken han have	man man and the second second second
Sol-SP2/maylen man	WWWWWWWWWWWWWWWWWWWWWWWWWWWWWWWWWWWWWW
SP2 - Commun may damp when	ARAMANA AND A AND A MAN AN A
1.	
LI EKG - RI EKGA-	

Time

# **Electroencephalography - EEG**

- voltage differences between electrodes placed on scalp
- helps diagnosis (e.g. epilepsy; anomalies in rhythmic brain activities, sleep stages ..)
- Used in research

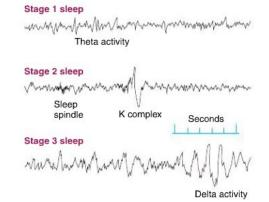
#### Awake

and some all and the second and the

Alpha activity

Beta activity





Stage 4 sleep

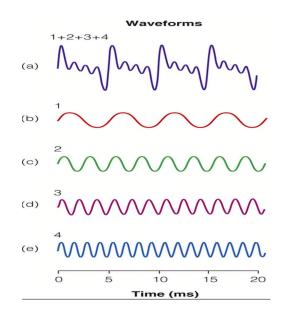


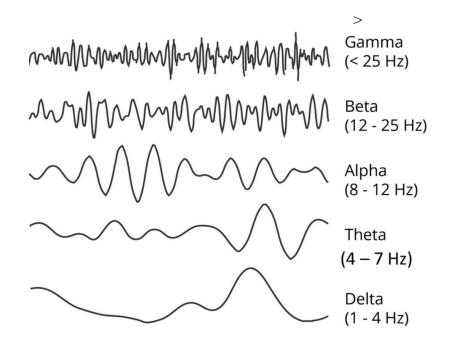
**REM sleep** 

# **Electroencephalography - EEG**



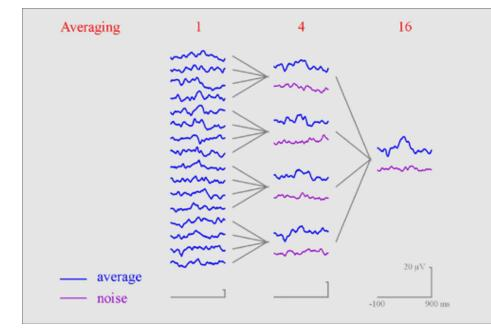
• Combination of oscillations or sine waves of varying frequencies



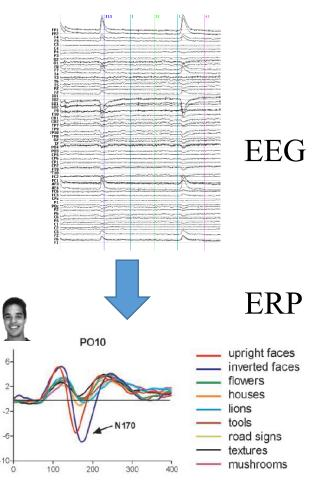


# **Event-Related Potentials (ERPs)**

- special analysis of EEG signal
- link activity to perception/processing of stimulus/task
- averaging activity across many trials







Itier & Taylor, 2004 Cerebral Cortex

# **EEG/ERPs**

- Totally non-invasive (scalp)
- Excellent temporal resolution "when" but poor spatial resolution
- Measures cortical activity, not deep sources
- Length of participant "preparation"
- Poor signal to noise ratio (large trial number required + complex sophisticated preprocessing pipeline)

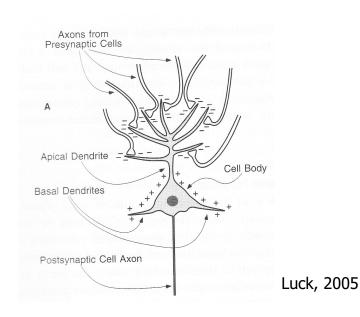


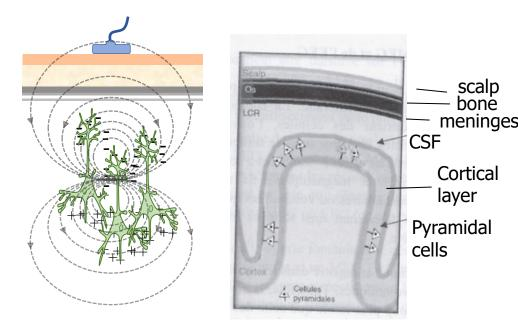




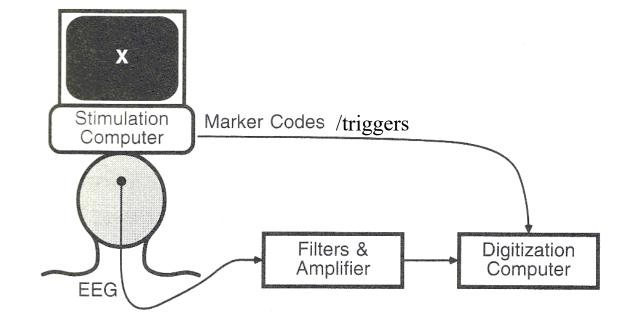
# **Physiological bases of EEG**

- *Direct* measure of neuronal activity
   post-synaptic potentials
- Postsynaptic currents last 10 to 100ms
- Currents reach the scalp only if they are strong enough
- Scalp activity comes from neurons in cortex whose dendrites form a column
- Deep and circular structures aren't caught





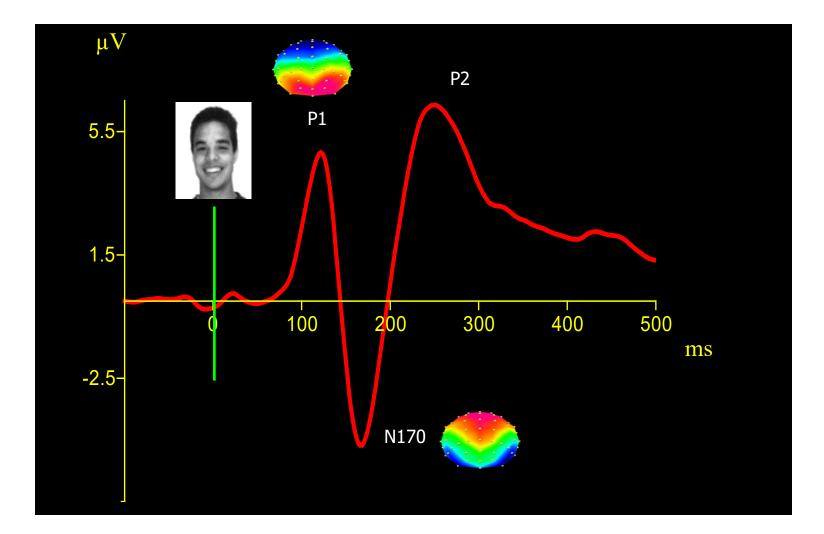
### **ERP** experiment set-up



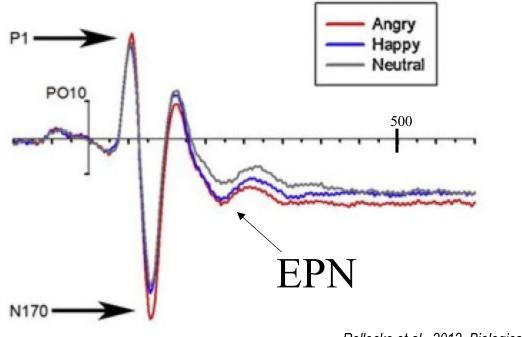
Luck, 2005



#### When does visual discrimination occur ? Early Visual ERPs : P1, N170, P2, EPN Later ERPs: P3, LPP



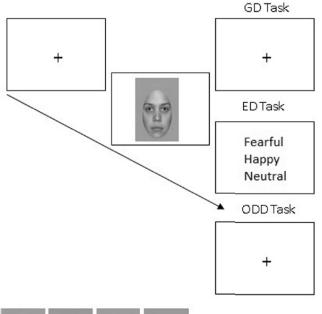
### When does visual discrimination occur ? Early Visual ERPs : P1, N170, P2, EPN Later ERPs: P3, LPP



-emotion > neutral
-valence or arousal?
-220-350ms but may start around 150ms, right after N170

Rellecke et al., 2012, Biological Psychology

### **Role of task demands?**





Fearful Happy Neutral Flowers

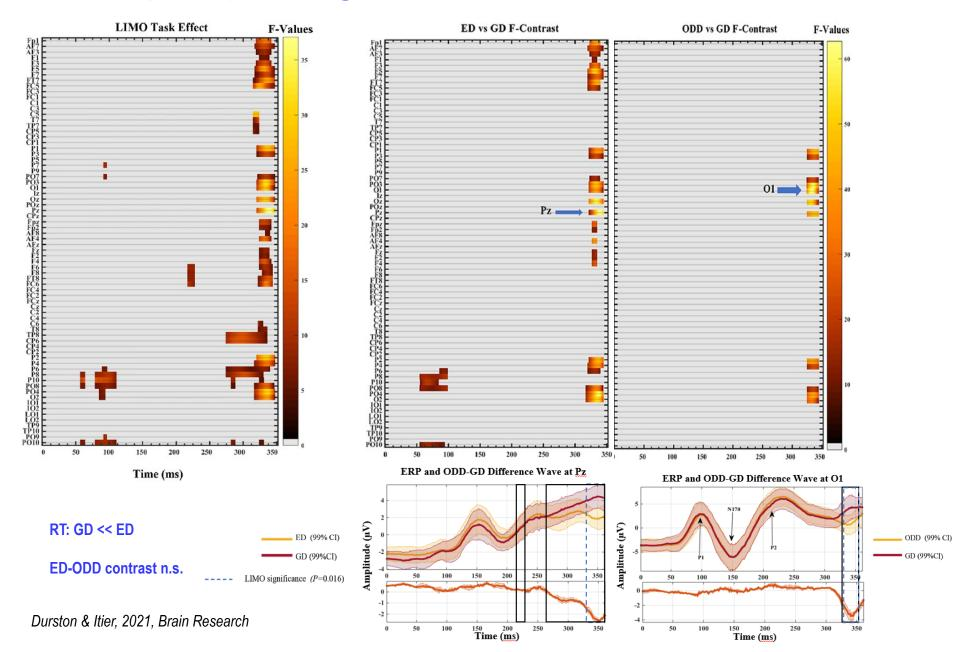
N=24 (11F, 13M) with LIMO Gaze-contingent presentation (with eye tracker): nose fixation 96 trials/condition Within-subject Tasks blocked; block order counterbalanced Linear Modeling toolbox (LIMO) – Mass univariate

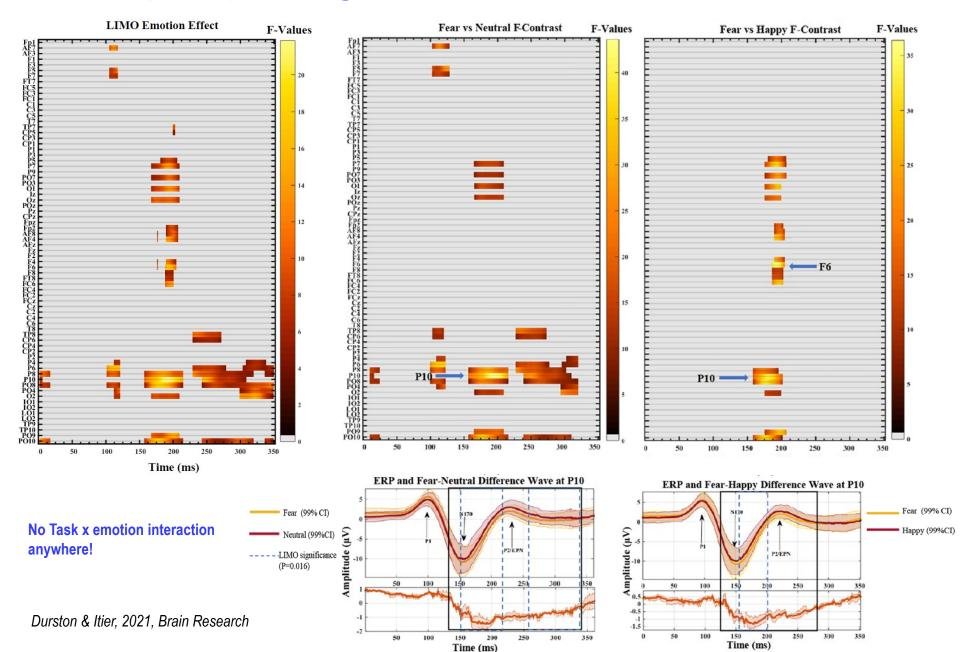
3 emotion x 3 task ANOVA @ every time point and electrode

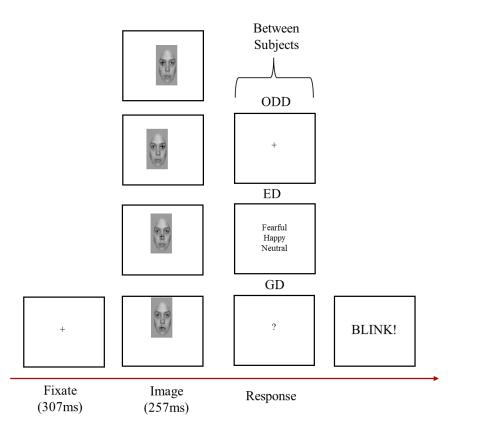
Threshold-free Clustering Enhancement (TFCE) correction

**Reduce Type I and Type II errors** 

Itier & Neath-Tavares, 2017, Brain Research Durston & Itier, 2021, Brain Research









Fearful Happy Neutral Flowers

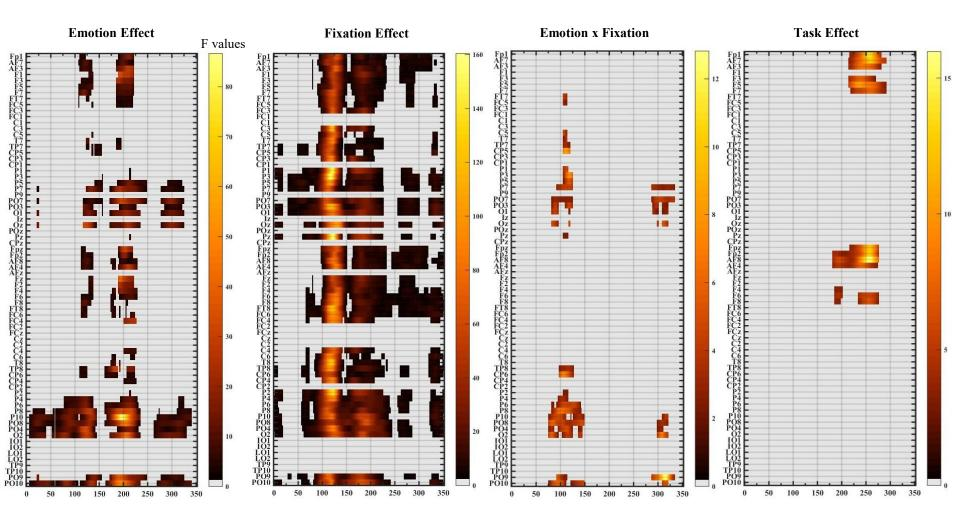
N=54 (19 ED, 17 GD, 18 ODD)

Gaze-contingent presentation (with eye tracker): left eye, right eye, nose and mouth fixations

80 trials/condition

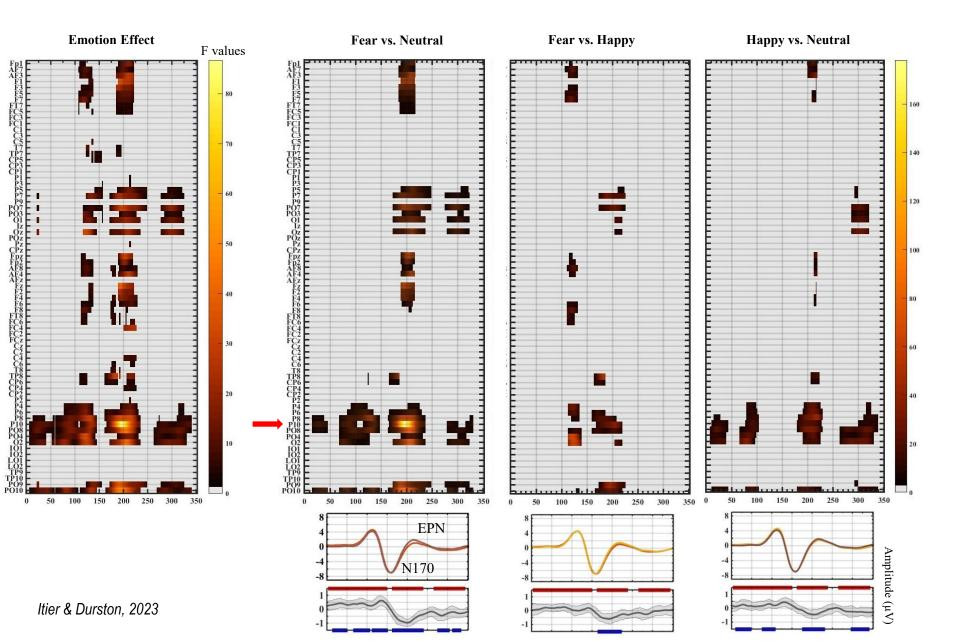
3 emotion x 4 fixation location x 3 task mixed model ANOVA in LIMO

Itier & Durston, 2023, Scientific Report Neath & Itier, 2015, Brain and Cognition Neath-Tavares & Itier, 2016, Biological Psychology



#### No Task x emotion interaction anywhere!

#### No Task x emotion x fixation



#### Thank you!



Canada Foundation for Innovation Fondation canadienne pour l'innovation Canadian Institutes of Health Research (CIHR) Natural Sciences and Engineering Research Council (NSERC) Canada Research Chair program (CRC) Canada Fondation for Innovation (CFI) Ontario Research Fund (ORF) Ministry of Research and Innovation (MRI)





Natural Sciences and Engineering Research Council of Canada Conseil de recherches en sciences naturelles et en génie du Canada



Ontario

MINISTRY OF ECONOMIC DEVELOPMENT AND INNOVATION

